


# MexeMizer



Computer Controlled Spray Lubricating System

## **MaxaMizer**

The Maxamizer is a computer controlled, low pressure airless spray system that dispenses lubricant from as many as twelve nozzles. A LSP computer controls the spraying of the lubricant and can be located remote from the dispensing manifold, and the nozzles can be located up to 8' away from the dispensing manifold. Ideal for large dies, transfer dies, roll formers and other types of metalforming equipment.



The MaxaMizer shown on a die in a straightside press. Many dies will go into the press, and most of the dies are different and require differing amounts of lubricant.

#### Precision Lubricating System that Increases Production, Improves Quality of Parts while Reducing Lubricant Consumption!

#### Airless Spray System

Eliminates mist fogging in the work area

#### **Low Pressure System**

Eliminates lubricant bouncing off of the part into surrounding area.

#### **Remote Manifolds**

Clean installation, minimizes tubing for easy clean installation, leaving the work area open for easy die adjustments and operator viewing.

#### Use on Big or Small Jobs

Systems for 4 to 12 Nozzles.

**Selective Lubrication** Each nozzle is individually programmed as to which cycle it dispenses on, when it dispenses during the cycle and for how long it dispenses.

#### **Job Memory**

Memorizes jobs for fast setups.

#### **In-Die Nozzles**

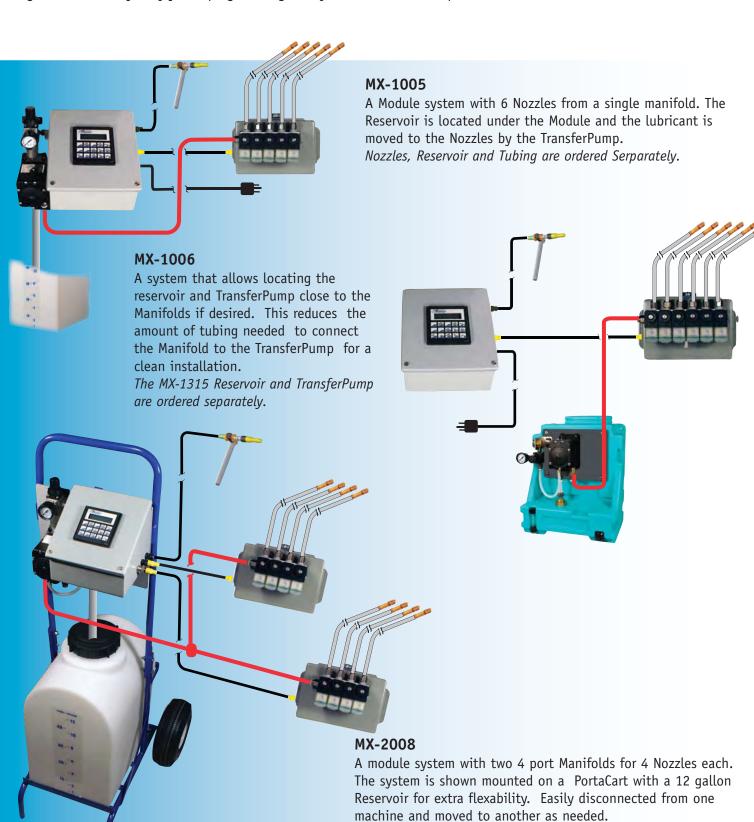
Reduces setup time, nozzles are always properly positioned to the stock and die.

The MaxaMizer allows the setup person to setup the lubricating of each die in a manner of minutes. The spray nozzles can be positioned with strong magnets and lined on both sides of the die. The nozzles are aimed at each area that has to be lubricated.

MaxaMizer controller allows the operator to quickly shut off nozzles that are not being used. The operator then has the ability to individually program each of the operating nozzles as to when they will spray and how much lubricant each nozzle will dispense during the cycle of the press. When the dies are changed, inactive nozzles may be repositioned and activated, and active nozzles can be deactivated until needed.

# The MaxaMizer is the Right Choice for All Size Jobs

It is versatile, fast to setup and easy to program. When an application changes, the MaxaMizer can easily be reassigned to another job by just reprogramming the system to fit the new parameters.



PortaCart, Reservoir, Nozzles and Tubing are ordered separately.

2

### **State of the Art Lubricating System, Computer Controlled to reduce Lubricant Consumption Increase Die life.**

### Here's how the MaxaMizer works

The MaxaMizer is a low pressure spray lubricating system. A LSP computer controls the spray sequence on up to 12 nozzles. Each nozzle can be individually programmed as to which cycle of the press it will spray, how many actuations per cycle it will spray, when it will spray during a cycle and how long it can stay on during a cycle. A diaphragm pump supplies lubricant to the nozzles upon demand. A sensor identifies an object and sends a signal to the computer on each cycle of the press. The computer then opens the valves controlling each nozzle and allows lubricant to be forced to the nozzles in accordance with the sequence programmed into the MaxaMizer

#### The LSP MaxaMizer Controller

A Programmable Controller provides independent programming of up to 12 Nozzles. Each nozzle can be independently programmed Refer to Controller Specification on this page for full Specifications

**Quick Change Connectors** 

Easily disconnected from the

Controller, allowing Junction

with dies for fast die set ups.

Box and nozzles to remain

0

110 - 220 V Cord

Three prong, six feet in length.

#### **Display Screen**

Shows prompts and holds two lines of information

On each cycle of the press the sensor receives a signall and sends it to the Controller. Upon receiving the signal it activates the valves as programmed. Includes 16' of cable and a swivel mounting bracket

**Manifold Cable** 

Detachable Cable

Connects to Manifold

#### **Manifolds** (Remote from the Controller)

Showing two 4 port Junction Boxes attached remotely to the Controller with 6' of Cable. Push/Pull Fittings allow for quick replacement of nozzle tubing.

P-903

Box to Nozzle

5 and 6 port Manifolds also available. **Nozzles of Choice** 

3/16" tubing from Junction **In-Die Nozzles** 

### Build Nozzle directly into the die

**Basic Nozzles** 

#### Nozzle Assembly

See accessories for mounting devices

### FlexTubes

Nozzles attached to a 12" Flexible Tube

#### MagnaTubes

a Magnet

#### Nozzles attached to a 12"

Flexible hose mounted on

#### **Optional 2nd Manifold** Can be used if additional

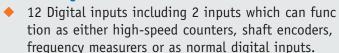
nozzles are required. Used for systems with 8 or more nozzles.

#### Keypad

Input operating instructions for up to 12 nozzles. Each nozzle can be programmed independently for number of pulses, count, delay, on time and off time between pulses

#### MX-100X MaxaMizer **Proximity Sensor**

0



0

- ♦ 12 Transistor Outputs. First 2 outputs can function as high speed outputs.
- ♦ 2 Lines x 16 characters, STN LCD, LED backlight HMI

#### MX-1901 **Outlet Tubing**

Carries lubricant from the TransferPump to the Manifold

#### **TransferPump**

Delivers up to three gallons per minute. Available either free standing over a reservoir as shown or on a Bracket holding the MaxaMizer Controller.

Comes w/6 feet of inlet tubing and 200 mesh filter.

Heavy duty long chain polyethylene, opaque in color to give a clear view of the fluid volume.

MX-1312 12 Gallon Reservoir

#### **Air Regulator** Regulates the air pressure to ◆ 110V/220V Standard input, converted to 24 VDC for the pump, allowing a heavier operational use. spray or more pressure when ♦ Six foot Power Cord. Includes 16' of cable and swivel needed. mounting bracket **Adapters to Accept Proximity Sensor** Provided with16 foot quick disconnect cable. Manifolds Reservoirs Provided in 4, 5 and 6 Port Outlets ♦ Includes with 6 foot quick disconnect cable.

# MaxaMizer

There are twelve standard systems available in two configurations. Each configuration includes one or more manifolds capable of supporting a predetermined number of nozzles. Refer to page 7 to see the nozzle assemblies available for use with the MaxaMizer.

### **The MaxaMizer 1000 Series**

TransferPump, Tubing, Nozzles and Accessories are not included.



**Proximity Sensor** INcludes 16 feet of cable

MX-1004 CompuSpray II Controller with a four-port manifold

MX-1008 CompuSpray II Controller with 2 four-port manifolds

The MaxaMizer 2000 Series

Tubing, Nozzles and Accessories are not included



MX-1005 CompuSpray II Controller with a five-port manifold

MX-1010 CompuSpray II Controller with 2 five-port manifolds



Manifold Includes 6 feet of cable.

MX-1006 CompuSpray II Controller with a six-port manifold

MX-1012 CompuSpray II Controller with 2 six-port manifolds

# SPRAY NOZZLES & NOZZLE ACCESSORIES

Nozzles are available in different type assemblies and in an assortment of spray patterns. Accessory items can be added to aid in positioning the nozzles or making it more convenient



**Basic Nozzles** 

Brackets.

attached to Mounting

A nozzle of choice that can be permanently positioned or

#### Swivel Nozzle Bracket Holder

Nozzle Bracket Holder moves up and down on a 6" rod and rotates a full 3600 for proper positioning of the nozzle. It holds the nozzle in a fixed position that does not wander. Adapts to a P-905 MagnaBase.

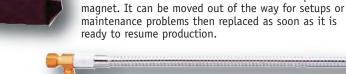




Powerful Magnetic Base, accepts the P-926 Nozzle Extender. The MagnaBase offers easy placement, positioning or removal of the spray nozzle. It has a holding force of over 100 pounds.

#### **In-Die Nozzles Reduce Setup Time**

These are compact nozzle that allow them to be built into the dies with a minimal amount of machining. Since no check valves are needed it is highly unlikely that the nozzles will ever have to be removed for servicing. Building the Nozzles into the die reduces setup time and insures that the die will get the lubricant exactly where it is needed each time the die is run.

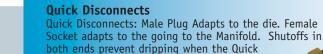


#### FlexTubes

MagnaTubes

Consists of a spray Nozzle attached to a 12" flexible tube with a mounting bracket at the other end. The mounting bracket is a 1/8 NPT stud. The FlexTube allows exact alignment of the spray to the work area.

Consists of a 12" flexible tube mounted on a powerful



Disconnects are disengaged. When finished with a production run, disengage quick disconnects and change dies. Engage Quick Disconnects to new die and your lubrication

setup is complete.

### P-919

P-918



#### P-903 High Pressure Hose



**Proximity Sensor** Includes 16 feet of cable


MX-2004 CompuSpray II Controller with a four-port manifold

MX-2008 CompuSpray II Controller with 2 four-port manifolds



MX-2005 CompuSpray II Controller with a five-port manifold

MX-2010 CompuSpray II Controller with 2 five-port manifolds



Includes 6 feet of cable.

MX-2006 CompuSpray II Controller with a six-port manifold

MX-2012 CompuSpray II Controller with 2 six-port manifolds



The only non-metal tubing approved for use as a supply line to the nozzles. Flexible enough to afford the user easy positioning yet rigid enough to maintain a consistent spray pattern.



#### MX-1207 **Drop/Stream Nozzle** A Nozzle designed to

dispense lubricant with pin point accuracy. Perfect for punches, flying cutoffs, assembly applications and more.

6 7

# Accessories



MX-1901



MX-1902

MX-1901 1/8NPT x 1/2" barb connects to TransferPump MX-1902 1/4NPT x 1/2" barb connects to manifold

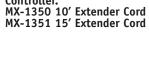


MX-1315 15-Gallon Reservoir

with TransferPump and

Filter-Regulator-Guage

Proximity Sensor Cable Extenders Allows Proximity Sensor to be moved an extended distance from the Controller.





**Reinforced Fluid Tubing** 

From TransferPump to Manifold MX-1901 5/8 Polyvinyl Braided Tubing



MX-1330 PortaCart A portable cart to carry the MaxaMizer-2000 and a 12 gallon Reservoir. Does not include 12 Gallon

**Manifold Cable Extenders** 

**Allows Proximity Sensor to** 

extended distance from the

Complete with Quick
Disconnect Fittings
MX-1301 6' Extender Cord

MX-1303 15' Extender Cord MX-1305 60' Extender Cord

Reservoir..

be moved an

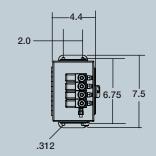
Controller.

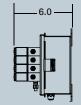
#### MX-1312 Reservoir

A heavy duty12 gallon reservoir made from a long chain polyethylene. Opaque in color, gives a clear view of the fluid level.

# **Dimensional Drawings & Specifications**

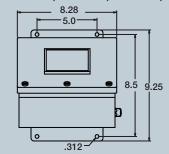
Manifolds MX-1124, MX-1125 & MX-1126

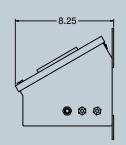




#### MaxaMizer-II CONTROLLER:

MX-1004, MX-1005, MX-1006, MX1008, MX-1010 & MX-1012





#### MaxaMizer-II CONTROLLER Mounted on a Plate:

MX-2004, MX-2005, MX-2006, MX2008, MX-2010 & MX-2012

